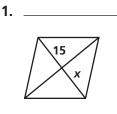
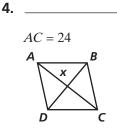
x – 4

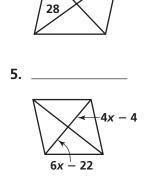
Properties of Parallelograms

Practice 6-2

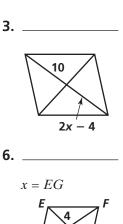
Find the value of x in each parallelogram.



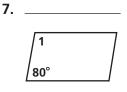


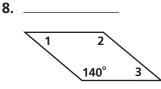


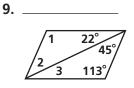
2. _

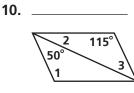


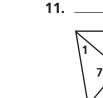
Find the measures of the numbered angles for each parallelogram.



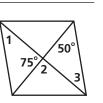


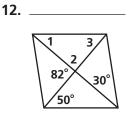




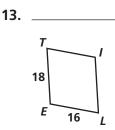


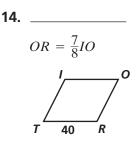
.

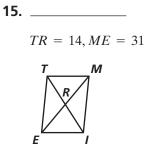




Find the length of \overline{TI} in each parallelogram.







275